

## Staff Report

**TO:** Board of Directors

**FROM:** Sandra Dunlap, Director of Finance

**DATE:** June 14, 2023

SUBJECT: Assessment District No. 2008-1 (Rodeo Flat) Special Assessment

Levies for FY 2023/2024 (Consent)

\_\_\_\_\_ FINANCE

#### **RECOMMENDATION:**

Adopt attached resolution (Acting as the Legislative Body of Assessment District (AD) No. 2008-, Authorizing the Levy of Special Taxes Within AD No. 2008-1 for Fiscal Year 2023-2024), and receive the Fiscal Year 2022-2023 Annual Report.

#### BACKGROUND:

In order to levy special taxes (for collection on the County's tax rolls), a resolution is needed each year prior to the submittal deadline established by the County of Nevada Auditor/Tax Collector. The resolution must be transmitted to the County by July 1, 2023. Annual Final Reports are attached herein and remain on file at the District and are available to the public for review.

The District established the Rodeo Flat Assessment District (2008-1) for the purposes of issuing bonds to fund infrastructure improvements benefiting the parcels within the District. The bond debt is paid annually with the revenue received from the annual assessments paid by the parcels with in the District. There are a total of 21 parcels within the District.

#### CONCLUSION:

It is in the best interest of the District to levy the proposed assessments to allow for payment of the debt service associated with the District.

#### **BUDGETARY IMPACT:**

For tax roll budget year 2023/2024, an estimated \$42,169 in net assessment fee revenue would be collected for Fund 22, Rodeo Flat, if 100% percent collection is made.

#### Attachments: (3)

- Resolution No. 2023-27 with exhibits
- 2023/2024 Fiscal Year Levy Analysis
- Fiscal year 2022-2023 Annual Report



## RESOLUTION NO. 2023-27 OF THE BOARD OF DIRECTORS OF THE NEVADA IRRIGATION DISTRICT

# ACTING AS THE LEGISLATIVE BODY OF ASSESSMENT DISTRICT NO. 2008-1 (RODEO FLAT) AUTHORIZING THE LEVY OF SPECIAL ASSESSMENTS WITHIN ASSESSMENT DISTRICT NO. 2008-1 (RODEO FLAT) FOR FISCAL YEAR 2023-2024

**WHEREAS**, the Board of Directors of the Nevada Irrigation District (the "District") previously established Assessment District No. 2008-1 (Rodeo Flat) (the "Assessment District") pursuant to the terms and provisions of the Municipal Improvement Act of 1913, commencing with Streets and Highways Code Section 10000 (the "Act"); and

WHEREAS, the Board of the Directors of the District, acting as the legislative body of the Assessment District is authorized pursuant to Resolution No. 2008-20 (Overruling Protests, Approving Final Engineer's Report, Levying Assessments, Ordering the District to Proceed with Treated Water System Improvements, and Authoring and Directing Related Actions) (the "Resolution No. 2008-20") adopted by the Board of Directors of the District on April 9, 2008, to levy special assessments sufficient to pay for authorized public facilities (as defined in the Final Engineer's Report); and

**WHEREAS**, it is now necessary and appropriate that this Board of Directors levy and collect the special assessments for Fiscal Year 2023-2024 for the purpose specified in the Final Engineer's Report, by the adoption of a resolution; and

WHEREAS, the District has entered into a Standard Form Tax Collection Services contract with the County of Nevada, dated June 11th, 1997; and

**WHEREAS**, the special assessment on each parcel shall be billed on the secured tax roll bills for Fiscal Year 2023-2024; and

Resolution No. 2023-27
Authorizing the Levy of Special Assessments within Assessment District No. 2008-1
(Rodeo Flat) for fiscal year 2023-2024
Page 2 of 3

**WHEREAS**, the County of Nevada shall be entitled to deduct the reasonable costs of collection and administration of the Assessment District before remitting the assessment revenues collected to the District.

**NOW, THEREFORE, BE IT RESOLVED**, by the Board of Directors of the Nevada Irrigation District as follows:

- 1. In accordance with the Act and Resolution No. 2008-20, an annual special assessment is hereby levied upon the parcels within the Assessment District for Fiscal Year 2023-2024 at the special assessment rates set forth on Exhibit A attached to this Resolution. After adoption of this Resolution, the Finance Manager of the District, or designee, may make any necessary modifications to these special assessments to correct any errors, omissions or inconsistencies in the listing or categorization of parcels to be assessed or in the amount to be charged to any category of parcels.
- 2. Certain parcels within the Assessment District are no longer subject to the special assessment. Those parcels are set forth on Exhibit B attached to this Resolution.
- 3. The special assessment shall be collected in the same manner as ordinary ad valorem taxes are collected and shall be subject to the same penalties and the same procedure and sale in cases of delinquency as provided for ad valorem taxes except as such procedure may be modified by law and by this Board of Directors.
- 5. The Finance Manager is hereby authorized and directed to transmit a certified copy of this Resolution to the Nevada County Auditor, together with other supporting documentation as may be required to place said special assessments on the secured property tax roll for Fiscal Year 2023-2024, and to perform all other acts which are required by the Act, Resolution No. 2008-20, or by law in order to accomplish the purpose of this Resolution.

Resolution No. 2023-27 Authorizing the Levy of Special Assessments within Assessment District No. 2008-1 (Rodeo Flat) for fiscal year 2023-2024 Page 3 of 3

**PASSED AND ADOPTED** by the Board of Directors of the Nevada Irrigation District at a regular meeting held on the 14th day of June 2023, by the following vote:

| AYES:<br>NOES:<br>ABSENT: | Directors: Directors: |                                     |
|---------------------------|-----------------------|-------------------------------------|
| ABSTAINS:                 | Directors:            |                                     |
|                           |                       | President of the Board of Directors |
| Attest:                   |                       |                                     |
| Secretary to the Boa      | ard of Directors      |                                     |

#### **EXHIBIT "A"**

#### **Nevada Irrigation District**

#### Assessment District No. 2008-1 (Rodeo Flat)

#### 2023/24 Assessor's Parcels Subject to AD No. 2008-1 Special Assessment Nevada County Payment Code: 64804

| Assessor's      | 2023/24 Estimated         |
|-----------------|---------------------------|
| Parcel Number   | Special Assessment Amount |
| 021-640-001-000 | \$1,849.86                |
| 021-640-002-000 | 1,849.86                  |
| 021-650-003-000 | 2,338.74                  |
| 021-650-004-000 | 992.22                    |
| 021-650-006-000 | 1,849.86                  |
| 021-650-008-000 | 1,849.86                  |
| 021-650-013-000 | 1,849.86                  |
| 021-650-015-000 | 1,849.86                  |
| 021-650-016-000 | 2,338.74                  |
| 021-650-017-000 | 2,338.74                  |
| 021-650-019-000 | 1,849.86                  |
| 021-650-020-000 | 1,849.86                  |
| 021-650-022-000 | 2,338.74                  |
| 021-650-031-000 | 2,338.74                  |
| 021-660-028-000 | 1,849.86                  |
| 021-660-029-000 | 1,849.86                  |
| 021-660-032-000 | 1,849.86                  |
| 021-660-033-000 | 2,338.74                  |
| 021-660-034-000 | 2,338.74                  |
| 021-660-035-000 | 2,338.74                  |
| 021-660-036-000 | 2,338.74                  |
| 21 Parcels      | \$4 <mark>2,389.34</mark> |

#### **EXHIBIT "B"**

#### **Nevada Irrigation District**

#### Assessment District No. 2008-1 (Rodeo Flat)

#### Assessor's Parcels Not Subject to AD No. 2008-1 Special Assessmen

Special Assessment Prepayment Releases (Special Assessment Lien paid in full during Cash Collection Period)

|  | \ .             |
|--|-----------------|
| <u>Owner</u>                                   | <u>APN</u>      |
| CART STEVEN E & SUZANNE S                      | 021-650-002-000 |
| TRAYNOR THOMAS N TRSTE                         | 021-650-005-000 |
| MCINTYRE HUGH R & NORMA L TRSTES               | 021-650-007-000 |
| FULLER GLEN G ETAL                             | 021-650-009-000 |
| RAUWENDAAL CHRISTIAAN J & SIETSKE TRSTES       | 021-650-011-000 |
| MOULE MICHAEL L & CHARLENE TRSTES              | 021-650-012-000 |
| SEELEY BENTON L & PATRICIA J                   | 021-650-014-000 |
| WIRTZ BRIAN R & MARIA B                        | 021-650-018-000 |
| HANSEN CHRISTOPHER T & KATIE ETAL              | 021-650-030-000 |
| HARRIS RANDALL I TRSTE & CORNWALL DIANE E TRST | 021-660-031-000 |
| BEAL JOHN L & ROSA M G TRSTES                  | 021-660-037-000 |

#### **Special Assessment Prepayment Releases**

(Special Assessment Lien paid in full following Cash Collection Period)

| <u>APN</u>      | <u>Owner</u>                           |
|-----------------|--|
| 021-650-010-000 | RUNNE CATHERINE A TRSTE                |
| 021-650-032-000 | BROCK JUSTIN D & JULIA                 |
| 021-650-033-000 | LOVEJOY GREGORY B & SUSAN L M TRSTES   |
| 021-660-030-000 | MEACHAM TRENT O JR & PATRICIA J TRSTES |

#### Nevada Irrigation District Assessment District No. 2008-1 (Rodeo Flat) Fiscal Year 2023/24 Levy Analysis

| Description                    | 2023/24 Amount    | 2022/23 Amount    | Increase/(Decrease) |
|--------------------------------|-------------------|-------------------|---------------------|
| Principal                      | \$24,287.47       | \$23,142.70       | \$1,144.77          |
| Interest                       | <u>15,275.78</u>  | <u>16,432.86</u>  | (1,157.08)          |
| Subtotal                       | \$39,563.25       | \$39,575.56       | (\$12.31)           |
| NID Administrative Costs       | \$0.00            | \$0.00            | \$0.00              |
| NID Administrative Expenses    | 0.00              | 0.00              | 0.00                |
| Trustee/Paying Agent Costs     | 0.00              | 0.00              | 0.00                |
| County Collection Fees (1)     | 221.00            | 221.00            | 0.00                |
| Administration Costs           | 3,860.00          | 3,588.00          | 272.00              |
| Administration Expenses        | 68.00             | 116.54            | (48.54)             |
| Administration Other (2)       | <u>(1,322.68)</u> | <u>(1,154.63)</u> | (168.05)            |
| Subtotal                       | \$2,826.32        | \$2,770.91        | \$55.41             |
| Delinquency Management Charges | \$0.00            | \$0.00            | \$0.00              |
| Miscellaneous Adjustments      | 0.00              | 0.00              | 0.00                |
| Rounding Adjustments           | 0.00              | (0.29)            | <u>0.29</u>         |
| Subtotal                       | \$0.00            | (\$0.29)          | \$0.29              |
| Total Annual Levy              | \$42,389.57       | \$42,346.18       | \$43.39             |
| County Apportionment (3)       | \$42,168.57       | \$42,125.18       | \$43.39             |
| Parcels levied                 | 21                | 21                | 0                   |

- (1) The total annual levy is reduced by the County Auditor-Controller's collection fee. Nevada County charges a flat fee of \$200 plus \$1.00 per parcel.
- (2) At the time of formation, the administrative fee was capped at \$100 per parcel with an allowable annual inflator of 2.0%. For Fiscal Year 2023/24, the administrative fee cap per parcel is \$134.58.
- (3) Amount to be disbursed by Tax Collector if 100% collection is made.

| Fund/Account     | 6/30/2023 Balance | 6/30/2022 Balance | Notes |
|------------------|-------------------|-------------------|-------|
| Reserve Fund     |                   | \$43,994.37       |       |
| Redemption Fund  | 1                 | 83,398.37         |       |
| Improvement Fund | Closed            | Closed            |       |
| Total            | \$0.00            | \$127,392.74      |       |

| Levy Approval | E125/2   |
|---------------|----------|
|               | 5100/206 |
| Signature     | Date     |

## **NEVADA IRRIGATION DISTRICT**

Fiscal Year 2022/23 Annual Report for:

**Assessment District No. 2008-1 (Rodeo Flat)** 

February 2023

Prepared by:



## **TABLE OF CONTENTS**

| Dis | trict Sum | mary  | 1 |
|-----|-----------|---|---|
| 1.  | Levy An   | nalysis   | 3 |
| 2.  | Financia  | al Status   | 4 |
|     | 2.1       | Fund Balances                                       | 4 |
|     | 2.2       | Redemption Fund                                     | 4 |
|     | 2.3       | Special Reserve Fund                                | 4 |
|     | 2.4       | Assessed Value to Lien Ratio                        | 4 |
|     | 2.5       | Delinquency Summary                                 | 5 |
| Арр | oendix A. | . Assessment Diagram                                | A |
| Арр | oendix B. | Debt Variance Report                                | В |
| Арр | oendix C. | Current Debt Service Schedule                       | C |
| Арр | oendix D. | . Delinquency Summary Report                        | D |
| App | oendix E. | Final Billing Detail Report for Fiscal Year 2022/23 | E |

#### **DISTRICT SUMMARY**

Nevada Irrigation District ("NID") established Assessment District No. 2008-1 (Rodeo Flat) (the "District") in 2008. NID issued the Assessment District No. 2008-1 (Rodeo Flat) Limited Obligation Improvement Bonds, (the "Bonds") to fund certain improvements within the District. The improvements consist of a booster pump station, a future water storage tank, water distribution pipelines (water mains), and related appurtenances, including fire hydrants. The new treated water facilities will be available to 36 parcels in the District. All parcels will have frontage on one of the water mains and all will have the opportunity to connect to the main. The intent of this project is to provide residential water service to each parcel that can be served by the facilities and to install additional capacity to allow NID to extend the facilities to serve parcels that lie beyond the District boundary.

In addition to the improvements for the District, NID received inquiries from property owners interested in financing the Drop-In Fee and Capacity Charge (the "Connection Fees"). The Connection Fees pay for the treatment plant, storage, pump stations, and water transmission mains that will deliver the treated water to the new distribution lines. To accommodate those wishing to finance the Connection Fees, NID allowed property owners the option to finance the Connection Fees prior to Bond issuance. Property owners desiring to finance the Connection Fees added an additional \$6,888.04 to the approved special assessment of \$24,166.67, resulting in a total special assessment amount of \$31,054.71. NID received 13 property owner requests to finance the Connection Fees for a total Connection Fee amount of \$89,544.52. In addition, 11 property owners chose to prepay the assessment prior to the issuance of debt.

For internal tracking purposes, Appendix B of this report provides both the combined debt service schedule for the District, as well as debt service schedules that separate the total Connection Fee amount from the remainder of the District's debt.

The District matures with the final scheduled debt service payment on September 2, 2033.

#### Levy

The following table provides a summary of the Fiscal Year 2022/23 final levy amount.

| Description                  | Parcel<br>Count | FY 2022/23<br>Levy |
|------------------------------|-----------------|--------------------|
| A.D. No. 2008-1 (Rodeo Flat) | 21              | \$42,346.18        |
| Totals:                      | 21              | \$42,346.18        |

#### **Funds**

NID completed the District's improvements and closed the Improvement Fund.

A surplus of approximately \$46,900 exists in the Redemption Fund after meeting the September 2, 2022 debt service payment and Fiscal Year 2022/23 estimated administrative expenses. NID should verify the fund balance and use the available surplus to call bonds ahead of scheduled maturity.

The Special Reserve Fund balance currently meets the Reserve Requirement. NID should hold the difference between Reserve Requirement and the IRS Size Limitation in the Redemption Fund to be used for future allocation of prepayment credits to the levy.



#### **Delinquencies**

As of June 30, 2022, there were no delinquent parcels. NBS will continue to monitor delinquencies within the District and recommend delinquency management actions, as needed.

#### NBS

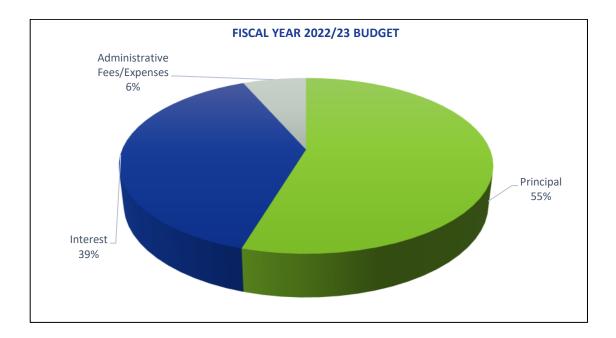
Charmane Custodio, Administrator Darrylanne Zarate, Project Manager Stephanie Parson, Client Services Director

### 1. LEVY ANALYSIS

A summary of the levy for Fiscal Year 2022/23 is shown in the table and chart below.

| Description                         | Amount      |
|-------------------------------------|-------------|
| Principal                           | \$23,142.70 |
| Interest                            | 16,432.86   |
| Administrative Fees/Expenses (1)(2) | 2,770.62    |
| Total Levy Amount:                  | \$42,346.18 |
| Levied Parcel Count                 | 21          |

- (1) Includes County collection fees and installment rounding for tax roll purposes.
- (2) At the time of formation, the administrative fee was capped at \$100 per parcel with an allowable annual inflator of 2.0%. For Fiscal Year 2022/23, the administrative fee cap per parcel was \$131.94.



### 2. FINANCIAL STATUS

#### 2.1 Fund Balances

| Fund                 | 6/30/2022<br>Balance <sup>(1)</sup> |
|----------------------|-------------------------------------|
| Improvement Fund     | Closed                              |
| Redemption Fund      | \$83,398                            |
| Special Reserve Fund | 43,994                              |

<sup>(1)</sup> Unaudited.

#### 2.2 Redemption Fund

| Description                               | Amount   |
|---|----------|
| Redemption Fund Balance 6/30/2022         | \$83,398 |
| 9/2/2022 Debt Service                     | (33,695) |
| Estimated Administrative Expenses (1)     | (2,771)  |
| Estimated Redemption Fund Balance 12/2022 | \$46,932 |

<sup>(1)</sup> Represents estimated administrative expenses for Fiscal Year 2022/23.

#### 2.3 Special Reserve Fund

| Description                            | Amount   |
|--|----------|
| Reserve Fund Balance 6/30/2022         | \$43,994 |
| Reserve Requirement (1)                | 43,994   |
| Estimated Reserve Fund Surplus/Deficit | \$0      |

<sup>(1)</sup> Reserve Requirement is defined as is the amount calculated for the initial proceeds less any amounts transferred to the Redemption Fund pursuant to Section 8884 of the Streets and Highway Code as a prepayment credit.

#### 2.4 Assessed Value to Lien Ratio

| Description                       | Amount      |
|-----------------------------------|-------------|
| Assessed Value (1)                | \$9,920,903 |
| Unbilled Principal <sup>(2)</sup> | 328,658     |
| Ratio                             | 30.19:1     |

<sup>(1)</sup> Total land and structure value per the County of Nevada Secured Roll, as of January 1, 2022.

<sup>(2)</sup> Includes the Fiscal Year 2022/23 principal amount enrolled on the Nevada County property tax bills.



#### 2.5 Delinquency Summary

The following table summarizes the Fiscal Year 2021/22 delinquency rate for the District. Please refer to Appendix D for the District's historical delinquency rates.

| Description                           | Amount      |
|---------------------------------------|-------------|
| Fiscal Year 2021/22 Amount Levied     | \$46,910.40 |
| Fiscal Year 2021/22 Amount Delinquent | 0.00        |
| Fiscal Year 2021/22 Delinquency Rate  | 0.00%       |

The Foreclosure Covenant is defined as follows:

No later than November 1 in any year, NID shall file an action in the Superior Court to foreclose the lien on each delinquent assessment if: (a) the sum of uncured assessment delinquencies for the preceding fiscal year exceeds five percent of the assessment installments posted to the tax roll for that fiscal year and (b) the amount of the Special Reserve Fund is less than the reserve requirement; provided that nothing in this covenant to initiate foreclosure, as provided in the foregoing sentence, shall be construed to preclude NID from initiating foreclosure on any delinquency at such earlier date as NID, in its sole discretion, may determine.

## **APPENDIX A. ASSESSMENT DIAGRAM**

The following page shows the Assessment Diagram for the District.

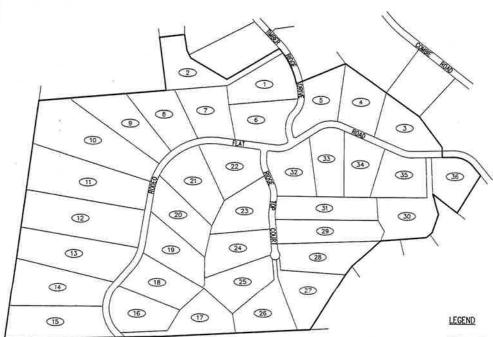


SHEET 1 OF 1

#### ASSESSMENT DIAGRAM **NEVADA IRRIGATION DISTRICT** ASSESSMENT DISTRICT NO. 2008-1 (RODEO FLAT)

**NEVADA IRRIGATION DISTRICT** COUNTY OF NEVADA STATE OF CALIFORNIA

| ASSESSMENT I.D. | APN           |
|-----------------|---------------|
| 3               | 21-640-01-000 |
| 2               | 21-640-02-00  |
| 3               | 21-650-02-00  |
| 4               | 21-650-03-00  |
| 5               | 21-650-04-00  |
| 6               | 21-650-05-00  |
| 7               | 21-650-06-00  |
| - 8             | 21-650-07-00  |
| 9               | 21-650-08-00  |
| 10              | 21-650-09-00  |
| 11              | 21-650-10-000 |
| 12              | 21-650-11-000 |
| 13              | 21-650-12-000 |
| 14              | 21-650-13-000 |
| 15              | 21-650-14-000 |
| 16              | 21-650-15-000 |
| 17              | 21-650-16-000 |
| 18              | 21-650-17-000 |
| 19              | 21-650-18-000 |
| 20              | 21-650-19-000 |
| 21              | 21-550-20-000 |
| 22              | 21-650-22-000 |
| 23              | 21-650-30-000 |
| 24              | 21-650-31-000 |
|                 | 21-650-32-000 |
| 25              | 21-650-33-000 |
| 27              | 21-660-28-000 |
| 28              | 21-860-29-000 |
| 29              | 21-660-30-000 |
| 30              | 21-660-31-000 |
| .31             | 21-660-32-000 |
| 32              | 21-660-33-000 |
| 33              | 21-660-34-000 |
| 34              | 21-660-35-000 |
| 35              | 21-660-36-000 |
|                 | 21-660-37-000 |



FILED IN THE OFFICE OF THE SECRETARY OF THE BOARD OF THE NEVADA IRRIGATION DISTRICT, THIS 13 TO DAY OF FEBRUARY 200.8 ma Francis Tersone

LISA FRANCIS TASSONE SEGRETARY OF THE BOARD NEVADA IRRIGATION DISTRICT NEVADA COUNTY, CALIFORNIA

AN ASSESSMENT WAS LEVIED BY THE BOARD OF DIRECTORS OF THE NEVADA IRRIGATION IRRIGATION DISTRICT ON THE LOTS, PIECES AND PARCELS OF LAND SHOWN ON THIS ASSESSMENT DIAGRAM. THE ASSESSMENT WAS LEVIED ON THE <u>777</u> DAY OF THE ASSESSMENT DIAGRAM AND ASSESSMENT ROLL WERE RECORDED IN THE OFFICE OF THE SIPERINTENDENT OF STREETS FOR THE EXACT AMOUNT OF EACH ASSESSMENT LEVIED AGAINST EACH PARCEL OF LAND SHOWN ON THIS ASSESSMENT DIAGRAM.

Jon Francis Classone (USA) FRANCIS TASSONE SECRETARY OF THE BOARD NEVADA IRRIGATION DISTRICT NEVADA COUNTY, CALIFORNIA

RECORDED IN THE OFFICE OF THE SUPERINTENDENT OF STREETS OF THE NEVADA IRRIGATION DISTRICT. THIS TO DAY OF 200 B

NEVADA IRRIGATION DISTRICT NEVADA COUNTY, CALIFORNIA

FILED THIS 17 DAY OF April . 2008 AT THE HOUR OF 12.23 O'CLOCK A.M., IN BOOK . PAGE OF THE COUNTY OF NEVADA, STATE OF CALIFORNIA.

FEE: \_\_\_NF


DOC NO.: 2008-0009469 15/ Jean Roberts

Gregory J. Dia 7
COUNTY RECORDER
NEVADA COUNTY, CALIFORNIA

FOR PARTICULARS OF THE LINES AND DIMENSIONS OF ASSESSORS PARCELS, REFERENCE IS MADE TO THE MAPS OF THE ASSESSOR OF THE COUNTY OF NEVADA.

PROPOSED ASSESSMENT DISTRICT BOUNDARY

PARCEL LINES





Temaculo, CA 92592

| APPENDIX B. DEBT VARIANCE REPORT  |
|---|
|   |
|   |
|   |
|   |
|   |
|   |
|   |
|   |
|   |
|   |
|   |
|   |
| The following page shows the Debt Variance Report, which is the variance between billing collections and bond debt service payments for the District. |
|   |
|   |
|   |
|   |
|   |
|   |

### Nevada Irrigation District AD No. 2008-1 (Rodeo Flat) Debt Variance Report

| Bill Date  | Principal Billed | Principal Due | Interest Billed | Interest Due | Surplus (Deficit) |
|------------|------------------|---------------|-----------------|--------------|-------------------|
| 08/01/2022 | \$23,142.70      | \$25,300.00   | \$16,432.86     | \$17,985.00  | (\$3,709.44)      |
| 08/01/2023 | 24,287.47        | 26,600.00     | 15,275.78       | 16,720.00    | (3,756.75)        |
| 08/01/2024 | 25,514.10        | 27,900.00     | 14,061.46       | 15,390.00    | (3,714.44)        |
| 08/01/2025 | 26,740.84        | 29,300.00     | 12,785.67       | 13,995.00    | (3,768.49)        |
| 08/01/2026 | 28,130.99        | 30,800.00     | 11,448.61       | 12,530.00    | (3,750.40)        |
| 08/01/2027 | 29,521.15        | 32,300.00     | 10,042.10       | 10,990.00    | (3,726.75)        |
| 08/01/2028 | 30,993.17        | 33,900.00     | 8,566.03        | 9,375.00     | (3,715.80)        |
| 08/01/2029 | 32,546.85        | 35,600.00     | 7,016.40        | 7,680.00     | (3,716.75)        |
| 08/01/2030 | 34,182.40        | 37,400.00     | 5,389.02        | 5,900.00     | (3,728.58)        |
| 08/01/2031 | 35,899.81        | 39,300.00     | 3,679.89        | 4,030.00     | (3,750.30)        |
| 08/01/2032 | 37,698.76        | 41,300.00     | 1,884.87        | 2,065.00     | (3,781.37)        |
| Total:     | \$328,658.24     | \$359,700.00  | \$106,582.69    | \$116,660.00 | (\$41,119.07)     |

## **APPENDIX C. CURRENT DEBT SERVICE SCHEDULE**

The following pages show the District's Current Debt Service Schedule.

### Nevada Irrigation District AD No. 2008-1 (Rodeo Flat) Current Debt Service Schedule

Bonds Dated: 08/01/2008 Bonds Issued: \$681,627.94

| Payment<br>Date | CUSIP | Interest<br>Rate | Balance      | Principal | Interest    | Payment<br>Total | Annual<br>Total | Call<br>Premium | Status    |
|-----------------|-------|------------------|--------------|-----------|-------------|------------------|-----------------|-----------------|-----------|
| 03/02/2009      |       | 5.0000%          | \$681,627.94 | \$0.00    | \$19,975.49 | \$19,975.49      | \$0.00          | 3.0000%         | Paid      |
| 09/02/2009      |       | 5.0000           | 681,627.94   | 14,327.94 | 17,040.70   | 31,368.64        | 51,344.13       | 3.0000          | Paid      |
| 03/02/2010      |       | 5.0000           | 667,300.00   | .00       | 16,682.50   | 16,682.50        | .00             | 3.0000          | Paid      |
| 09/02/2010      |       | 5.0000           | 667,300.00   | 15,000.00 | 16,682.50   | 31,682.50        | 48,365.00       | 3.0000          | Paid      |
| 03/02/2011      |       | 5.0000           | 652,300.00   | .00       | 16,307.50   | 16,307.50        | .00             | 3.0000          | Paid      |
| 09/02/2011      |       | 5.0000           | 652,300.00   | 15,700.00 | 16,307.50   | 32,007.50        | 48,315.00       | 3.0000          | Paid      |
| 03/02/2012      |       | 5.0000           | 636,600.00   | .00       | 15,915.00   | 15,915.00        | .00             | 3.0000          | Paid      |
| 09/02/2012      |       | 5.0000           | 636,600.00   | 16,500.00 | 15,915.00   | 32,415.00        | 48,330.00       | 3.0000          | Paid      |
| 03/02/2013      |       | 5.0000           | 620,100.00   | .00       | 15,502.50   | 15,502.50        | .00             | 3.0000          | Paid      |
| 09/02/2013      |       | 5.0000           | 620,100.00   | 17,400.00 | 15,502.50   | 32,902.50        | 48,405.00       | 3.0000          | Paid      |
| 03/02/2014      |       | 5.0000           | 602,700.00   | .00       | 15,067.50   | 15,067.50        | .00             | 3.0000          | Paid      |
| 09/02/2014      |       | 5.0000           | 602,700.00   | 18,200.00 | 15,067.50   | 33,267.50        | 48,335.00       | 3.0000          | Paid      |
| 03/02/2015      |       | 5.0000           | 584,500.00   | .00       | 14,612.50   | 14,612.50        | .00             | 3.0000          | Paid      |
| 09/02/2015      |       | 5.0000           | 584,500.00   | 19,100.00 | 14,612.50   | 33,712.50        | 48,325.00       | 3.0000          | Paid      |
| 03/02/2016      |       | 5.0000           | 565,400.00   | .00       | 14,135.00   | 14,135.00        | .00             | 3.0000          | Paid      |
| 09/02/2016      |       | 5.0000           | 565,400.00   | 20,100.00 | 14,135.00   | 34,235.00        | 48,370.00       | 3.0000          | Paid      |
| 03/02/2017      |       | 5.0000           | 545,300.00   | .00       | 13,632.50   | 13,632.50        | .00             | 3.0000          | Paid      |
| 03/02/2017      |       | 0.0000           | 545,300.00   | 55,000.00 | .00         | 55,000.00        | .00             | 0.0000          | Bond Call |
| 09/02/2017      |       | 5.0000           | 490,300.00   | 21,100.00 | 12,257.50   | 33,357.50        | 101,990.00      | 3.0000          | Paid      |
| 03/02/2018      |       | 5.0000           | 469,200.00   | .00       | 11,730.00   | 11,730.00        | .00             | 3.0000          | Paid      |
| 09/02/2018      |       | 5.0000           | 469,200.00   | 19,800.00 | 11,730.00   | 31,530.00        | 43,260.00       | 3.0000          | Paid      |
| 03/02/2019      |       | 5.0000           | 449,400.00   | .00       | 11,235.00   | 11,235.00        | .00             | 3.0000          | Paid      |
| 09/02/2019      |       | 5.0000           | 449,400.00   | 20,900.00 | 11,235.00   | 32,135.00        | 43,370.00       | 3.0000          | Paid      |
| 03/02/2020      |       | 5.0000           | 428,500.00   | .00       | 10,712.50   | 10,712.50        | .00             | 3.0000          | Paid      |
| 09/02/2020      |       | 5.0000           | 428,500.00   | 21,800.00 | 10,712.50   | 32,512.50        | 43,225.00       | 3.0000          | Paid      |
| 03/02/2021      |       | 5.0000           | 406,700.00   | .00       | 10,167.50   | 10,167.50        | .00             | 3.0000          | Paid      |
| 09/02/2021      |       | 5.0000           | 406,700.00   | 22,900.00 | 10,167.50   | 33,067.50        | 43,235.00       | 3.0000          | Paid      |
| 03/02/2022      |       | 5.0000           | 383,800.00   | .00       | 9,595.00    | 9,595.00         | .00             | 3.0000          | Paid      |
| 09/02/2022      |       | 5.0000           | 383,800.00   | 24,100.00 | 9,595.00    | 33,695.00        | 43,290.00       | 3.0000          | Paid      |
| 03/02/2023      |       | 5.0000           | 359,700.00   | .00       | 8,992.50    | 8,992.50         | .00             | 3.0000          | Unpaid    |
| 09/02/2023      |       | 5.0000           | 359,700.00   | 25,300.00 | 8,992.50    | 34,292.50        | 43,285.00       | 3.0000          | Unpaid    |
| 03/02/2024      |       | 5.0000           | 334,400.00   | .00       | 8,360.00    | 8,360.00         | .00             | 3.0000          | Unpaid    |
| 09/02/2024      |       | 5.0000           | 334,400.00   | 26,600.00 | 8,360.00    | 34,960.00        | 43,320.00       | 3.0000          | Unpaid    |
| 03/02/2025      |       | 5.0000           | 307,800.00   | .00       | 7,695.00    | 7,695.00         | .00             | 3.0000          | Unpaid    |
| 09/02/2025      |       | 5.0000           | 307,800.00   | 27,900.00 | 7,695.00    | 35,595.00        | 43,290.00       | 3.0000          | Unpaid    |
| 03/02/2026      |       | 5.0000           | 279,900.00   | .00       | 6,997.50    | 6,997.50         | .00             | 3.0000          | Unpaid    |
| 09/02/2026      |       | 5.0000           | 279,900.00   | 29,300.00 | 6,997.50    | 36,297.50        | 43,295.00       | 3.0000          | Unpaid    |
| 03/02/2027      |       | 5.0000           | 250,600.00   | .00       | 6,265.00    | 6,265.00         | .00             | 3.0000          | Unpaid    |
| 09/02/2027      |       | 5.0000           | 250,600.00   | 30,800.00 | 6,265.00    | 37,065.00        | 43,330.00       | 3.0000          | Unpaid    |
| 03/02/2028      |       | 5.0000           | 219,800.00   | .00       | 5,495.00    | 5,495.00         | .00             | 3.0000          | Unpaid    |
| 09/02/2028      |       | 5.0000           | 219,800.00   | 32,300.00 | 5,495.00    | 37,795.00        | 43,290.00       | 3.0000          | Unpaid    |

### Nevada Irrigation District AD No. 2008-1 (Rodeo Flat) Current Debt Service Schedule

Bonds Dated: 08/01/2008 Bonds Issued: \$681,627.94

| Payment<br>Date | CUSIP | Interest<br>Rate | Balance    | Principal | Interest | Payment<br>Total | Annual<br>Total | Call<br>Premium | Status |
|-----------------|-------|------------------|------------|-----------|----------|------------------|-----------------|-----------------|--------|
| 03/02/2029      |       | 5.0000           | 187,500.00 | .00       | 4.687.50 | 4,687.50         | .00             | 3.0000          | Unpaid |
| 09/02/2029      |       | 5.0000           | 187,500.00 | 33,900.00 | 4,687.50 | 38,587.50        | 43,275.00       | 3.0000          | Unpaid |
| 03/02/2030      |       | 5.0000           | 153,600.00 | .00       | 3,840.00 | 3,840.00         | .00             | 3.0000          | Unpaid |
| 09/02/2030      |       | 5.0000           | 153,600.00 | 35,600.00 | 3,840.00 | 39,440.00        | 43,280.00       | 3.0000          | Unpaid |
| 03/02/2031      |       | 5.0000           | 118,000.00 | .00       | 2,950.00 | 2,950.00         | .00             | 3.0000          | Unpaid |
| 09/02/2031      |       | 5.0000           | 118,000.00 | 37,400.00 | 2,950.00 | 40,350.00        | 43,300.00       | 3.0000          | Unpaid |
| 03/02/2032      |       | 5.0000           | 80,600.00  | .00       | 2,015.00 | 2,015.00         | .00             | 3.0000          | Unpaid |
| 09/02/2032      |       | 5.0000           | 80,600.00  | 39,300.00 | 2,015.00 | 41,315.00        | 43,330.00       | 3.0000          | Unpaid |
| 03/02/2033      |       | 5.0000           | 41,300.00  | .00       | 1,032.50 | 1,032.50         | .00             | 3.0000          | Unpaid |
| 09/02/2033      |       | 5.0000           | 41,300.00  | 41,300.00 | 1,032.50 | 42,332.50        | 43,365.00       | 3.0000          | Unpaid |

Grand Total: \$681,627.94 \$502,891.19 \$1,184,519.13 \$1,184,519.13

## **APPENDIX D. DELINQUENCY SUMMARY REPORT**

The following pages show the Delinquency Summary Report, as of June 30, 2022.

## **Nevada Irrigation District Delinquency Summary Report**

As of: 06/30/2022

| District    | Due Date               | Billed<br>Amount | Paid<br>Amount | Delinquent<br>Amount | Delinquent<br>Amount % | Billed<br>Installments | Paid<br>Installments | Delinquent<br>Installments | Delinquent<br>Installments % |
|-------------|------------------------|------------------|----------------|----------------------|------------------------|------------------------|----------------------|----------------------------|------------------------------|
| AD No. 2008 | B-1 - AD No. 2008-1 (F | Rodeo Flat)      |                |                      |                        |                        |                      |                            |                              |
| 0           | 8/01/2008 Billing:     |                  |                |                      |                        |                        |                      |                            |                              |
|             | 12/10/2008             | \$25,454.61      | \$25,454.61    | \$0.00               | 0.00%                  | 25                     | 25                   | 0                          | 0.00%                        |
|             | 04/10/2009             | \$25,454.61      | \$25,454.61    | \$0.00               | 0.00%                  | 25                     | 25                   | 0                          | 0.00%                        |
|             | Subtotal:              | \$50,909.22      | \$50,909.22    | \$0.00               | 0.00%                  | 50                     | 50                   | 0                          | 0.00%                        |
| C           | 8/01/2009 Billing:     |                  |                |                      |                        |                        |                      |                            |                              |
|             | 12/10/2009             | \$25,457.38      | \$25,457.38    | \$0.00               | 0.00%                  | 25                     | 25                   | 0                          | 0.00%                        |
|             | 04/10/2010             | \$25,457.38      | \$25,457.38    | \$0.00               | 0.00%                  | 25                     | 25                   | 0                          | 0.00%                        |
|             | Subtotal:              | \$50,914.76      | \$50,914.76    | \$0.00               | 0.00%                  | 50                     | 50                   | 0                          | 0.00%                        |
| C           | 8/01/2010 Billing:     |                  |                |                      |                        |                        |                      |                            |                              |
|             | 12/10/2010             | \$25,457.95      | \$25,457.95    | \$0.00               | 0.00%                  | 25                     | 25                   | 0                          | 0.00%                        |
|             | 04/10/2011             | \$25,457.95      | \$25,457.95    | \$0.00               | 0.00%                  | 25                     | 25                   | 0                          | 0.00%                        |
|             | Subtotal:              | \$50,915.90      | \$50,915.90    | \$0.00               | 0.00%                  | 50                     | 50                   | 0                          | 0.00%                        |
| C           | 8/01/2011 Billing:     |                  |                |                      |                        |                        |                      |                            |                              |
|             | 12/10/2011             | \$25,491.35      | \$25,491.35    | \$0.00               | 0.00%                  | 25                     | 25                   | 0                          | 0.00%                        |
|             | 04/10/2012             | \$25,491.35      | \$25,491.35    | \$0.00               | 0.00%                  | 25                     | 25                   | 0                          | 0.00%                        |
|             | Subtotal:              | \$50,982.70      | \$50,982.70    | \$0.00               | 0.00%                  | 50                     | 50                   | 0                          | 0.00%                        |
| O           | 8/01/2012 Billing:     |                  |                |                      |                        |                        |                      |                            |                              |
|             | 12/10/2012             | \$25,555.50      | \$25,555.50    | \$0.00               | 0.00%                  | 25                     | 25                   | 0                          | 0.00%                        |
|             | 04/10/2013             | \$25,555.50      | \$25,555.50    | \$0.00               | 0.00%                  | 25                     | 25                   | 0                          | 0.00%                        |
|             | Subtotal:              | \$51,111.00      | \$51,111.00    | \$0.00               | 0.00%                  | 50                     | 50                   | 0                          | 0.00%                        |
| C           | 8/01/2013 Billing:     |                  |                |                      |                        |                        |                      |                            |                              |
|             | 12/10/2013             | \$23,234.92      | \$23,234.92    | \$0.00               | 0.00%                  | 23                     | 23                   | 0                          | 0.00%                        |
|             | 04/10/2014             | \$23,234.92      | \$23,234.92    | \$0.00               | 0.00%                  | 23                     | 23                   | 0                          | 0.00%                        |
|             | Subtotal:              | \$46,469.84      | \$46,469.84    | \$0.00               | 0.00%                  | 46                     | 46                   | 0                          | 0.00%                        |
| C           | 8/01/2014 Billing:     |                  |                |                      |                        |                        |                      |                            |                              |
|             | 12/10/2014             | \$23,255.85      | \$23,255.85    | \$0.00               | 0.00%                  | 23                     | 23                   | 0                          | 0.00%                        |
|             | 04/10/2015             | \$23,255.85      | \$23,255.85    | \$0.00               | 0.00%                  | 23                     | 23                   | 0                          | 0.00%                        |
|             | Subtotal:              | \$46,511.70      | \$46,511.70    | \$0.00               | 0.00%                  | 46                     | 46                   | 0                          | 0.00%                        |

## **Nevada Irrigation District Delinquency Summary Report**

As of: 06/30/2022

| District    | Due Date               | Billed<br>Amount | Paid<br>Amount | Delinquent<br>Amount | Delinquent<br>Amount % | Billed<br>Installments | Paid<br>Installments | Delinquent<br>Installments | Delinquent<br>Installments % |
|-------------|------------------------|------------------|----------------|----------------------|------------------------|------------------------|----------------------|----------------------------|------------------------------|
| AD No. 2008 | 3-1 - AD No. 2008-1 (R | lodeo Flat)      |                |                      |                        |                        |                      |                            |                              |
| 0           | 8/01/2015 Billing:     |                  |                |                      |                        |                        |                      |                            |                              |
|             | 12/10/2015             | \$23,302.14      | \$23,302.14    | \$0.00               | 0.00%                  | 23                     | 23                   | 0                          | 0.00%                        |
|             | 04/10/2016             | \$23,302.14      | \$23,302.14    | \$0.00               | 0.00%                  | 23                     | 23                   | 0                          | 0.00%                        |
|             | Subtotal:              | \$46,604.28      | \$46,604.28    | \$0.00               | 0.00%                  | 46                     | 46                   | 0                          | 0.00%                        |
| 0           | 8/01/2016 Billing:     |                  |                |                      |                        |                        |                      |                            |                              |
|             | 12/10/2016             | \$23,326.23      | \$23,326.23    | \$0.00               | 0.00%                  | 23                     | 23                   | 0                          | 0.00%                        |
|             | 04/10/2017             | \$23,326.23      | \$23,326.23    | \$0.00               | 0.00%                  | 23                     | 23                   | 0                          | 0.00%                        |
|             | Subtotal:              | \$46,652.46      | \$46,652.46    | \$0.00               | 0.00%                  | 46                     | 46                   | 0                          | 0.00%                        |
| 0           | 8/01/2017 Billing:     |                  |                |                      |                        |                        |                      |                            |                              |
|             | 12/10/2017             | \$23,328.24      | \$23,328.24    | \$0.00               | 0.00%                  | 23                     | 23                   | 0                          | 0.00%                        |
|             | 04/10/2018             | \$23,328.24      | \$23,328.24    | \$0.00               | 0.00%                  | 23                     | 23                   | 0                          | 0.00%                        |
|             | Subtotal:              | \$46,656.48      | \$46,656.48    | \$0.00               | 0.00%                  | 46                     | 46                   | 0                          | 0.00%                        |
| 0           | 8/01/2018 Billing:     |                  |                |                      |                        |                        |                      |                            |                              |
|             | 12/10/2018             | \$23,398.91      | \$23,398.91    | \$0.00               | 0.00%                  | 23                     | 23                   | 0                          | 0.00%                        |
|             | 04/10/2019             | \$23,398.91      | \$23,398.91    | \$0.00               | 0.00%                  | 23                     | 23                   | 0                          | 0.00%                        |
|             | Subtotal:              | \$46,797.82      | \$46,797.82    | \$0.00               | 0.00%                  | 46                     | 46                   | 0                          | 0.00%                        |
| 0           | 8/01/2019 Billing:     |                  |                |                      |                        |                        |                      |                            |                              |
|             | 12/10/2019             | \$23,397.36      | \$23,397.36    | \$0.00               | 0.00%                  | 23                     | 23                   | 0                          | 0.00%                        |
|             | 04/10/2020             | \$23,397.36      | \$23,397.36    | \$0.00               | 0.00%                  | 23                     | 23                   | 0                          | 0.00%                        |
|             | Subtotal:              | \$46,794.72      | \$46,794.72    | \$0.00               | 0.00%                  | 46                     | 46                   | 0                          | 0.00%                        |
| 0           | 8/01/2020 Billing:     |                  |                |                      |                        |                        |                      |                            |                              |
|             | 12/10/2020             | \$23,416.91      | \$23,416.91    | \$0.00               | 0.00%                  | 23                     | 23                   | 0                          | 0.00%                        |
|             | 04/10/2021             | \$23,416.91      | \$23,416.91    | \$0.00               | 0.00%                  | 23                     | 23                   | 0                          | 0.00%                        |
|             | Subtotal:              | \$46,833.82      | \$46,833.82    | \$0.00               | 0.00%                  | 46                     | 46                   | 0                          | 0.00%                        |
| 0           | 8/01/2021 Billing:     |                  |                |                      |                        |                        |                      |                            |                              |
|             | 12/10/2021             | \$23,455.20      | \$23,455.20    | \$0.00               | 0.00%                  | 23                     | 23                   | 0                          | 0.00%                        |
|             | 04/10/2022             | \$23,455.20      | \$23,455.20    | \$0.00               | 0.00%                  | 23                     | 23                   | 0                          | 0.00%                        |
|             | Subtotal:              | \$46,910.40      | \$46,910.40    | \$0.00               | 0.00%                  | 46                     | 46                   | 0                          | 0.00%                        |

## **Nevada Irrigation District Delinquency Summary Report**

As of: 06/30/2022

| District      | Due Date        | Billed<br>Amount | Paid<br>Amount | Delinquent<br>Amount | Delinquent<br>Amount % | Billed<br>Installments | Paid<br>Installments | Delinquent<br>Installments | Delinquent<br>Installments % |
|---------------|-----------------|------------------|----------------|----------------------|------------------------|------------------------|----------------------|----------------------------|------------------------------|
| AD No. 2008-1 | - AD No. 2008-1 | . (Rodeo Flat)   |                |                      |                        |                        |                      |                            |                              |
| AD No. 2008-  | 1 Total:        | \$675,065.10     | \$675,065.10   | \$0.00               | 0.00%                  | 664                    | 664                  | 0                          | 0.00%                        |
| Agency Grand  | Total:          | \$675,065.10     | \$675,065.10   | \$0.00               | 0.00%                  | 664                    | 664                  | 0                          | 0.00%                        |

## APPENDIX E. FINAL BILLING DETAIL REPORT FOR FISCAL **YEAR 2022/23**

The following page shows the Final Billing Detail Report for Fiscal Year 2022/23.

## **Nevada Irrigation District** AD No. 2008-1 (Rodeo Flat)

### Final Billing Detail Report for Fiscal Year 2022/23

| APN               | Situs                 | Installment Rounding | Grand Total |
|-------------------|-----------------------|----------------------|-------------|
| 021-640-001-000   | 24372 TIMBER RIDGE DR | (\$0.01)             | \$1,847.74  |
| 021-640-002-000   | 24316 TIMBER RIDGE DR | (0.01)               | 1,847.74    |
| 021-650-003-000   | 24654 RODEO FLAT RD   | 0.00                 | 2,336.80    |
| 021-650-004-000   | 24441 TIMBER RIDGE DR | (0.01)               | 989.84      |
| 021-650-006-000   | 24862 RODEO FLAT RD   | (0.01)               | 1,847.74    |
| 021-650-008-000   | 24988 RODEO FLAT RD   | (0.01)               | 1,847.74    |
| 021-650-013-000   | 25270 RODEO FLAT RD   | (0.01)               | 1,847.74    |
| 021-650-015-000   | 25315 RODEO FLAT RD   | (0.01)               | 1,847.74    |
| 021-650-016-000   | 25363 RODEO FLAT RD   | 0.00                 | 2,336.80    |
| 021-650-017-000   | 25221 RODEO FLAT RD   | 0.00                 | 2,336.80    |
| 021-650-019-000   | 25071 RODEO FLAT RD   | (0.01)               | 1,847.74    |
| 021-650-020-000   | 24981 RODEO FLAT RD   | (0.01)               | 1,847.74    |
| 021-650-022-000   | 24712 RIDGE TOP CT    | 0.00                 | 2,336.80    |
| 021-650-031-000   | 24768 RIDGE TOP CT    | 0.00                 | 2,336.80    |
| 021-660-028-000   | 24827 RIDGE TOP CT    | (0.01)               | 1,847.74    |
| 021-660-029-000   | 24807 RIDGE TOP CT    | (0.01)               | 1,847.74    |
| 021-660-032-000   | 24723 RIDGE TOP CT    | (0.01)               | 1,847.74    |
| 021-660-033-000   | 24675 RIDGE TOP CT    | 0.00                 | 2,336.80    |
| 021-660-034-000   | 24717 RODEO FLAT RD   | 0.00                 | 2,336.80    |
| 021-660-035-000   | 24635 RODEO FLAT RD   | 0.00                 | 2,336.80    |
| 021-660-036-000   | 24549 RODEO FLAT RD   | 0.00                 | 2,336.80    |
| 21 Accounts       |                       | (\$0.12)             | \$42,346.18 |
| 21 Total Accounts | S                     | (\$0.12)             | \$42,346.18 |